



Product catalogue



We provide comfortable climate with care for the environment



Vision

We provide integrated and selfsustaning energy solutions that create an indoor climate, at an optimalprice-to-quality ratio, with a full range of financing options.

We are a European Company with a globalreach, characterized by an unmatched customer care, that creates innovative and unique productsand services. Through our strong decision making and adaptability, we ensure that rapidly changing needs are met.

Kospel is an extraordinary place where we can constantly develop our creativity, knowledge, and interests in a comfortable environment among. We actively support local communities in creating an attractive living environment. We are committed to rousing positive emotions.





About Our Company

We are a Polish manufacturer of heating appliances with over 30 years of experience. We create heat comprehensively - from the first screw to the ready-touse device.

Our production is a holistic complete process including the production of metal and plastic parts electronics, painting, enamelling and assembly.

We have control over every second of device's development, which translates into their reliability.

Product

When we work on a new product, we don't just design it for now. We don't base it on fashion, but on innovating for a generation.

We consider all possibilities that will make our products better now and in the future.



Customer-centrism

Focus on customer 's needs and experiences. For us, it means that all actions and decisions are focused on satisfying our customers. This way of working results in a higher quality services and products and, above all in the building of lasting relationship.



From lasting relationships with suppliers to empowering our coworkers. We believe that in the communities with which we co-operate, people always come first.



Environmentally friendly

At Kospel, we believe it is our responsibility to reduce the impact of production on the world around us. At Kospel Production Plants, we work on emission-free products, which guarantee safety of use.



Content

Heat pumps 8 - 17



- Air-water monoblock heat pump HPM2.C.....12-13
- Air-water monoblock heat pump HPM2......14-15
- Air-water monoblock heat pump HPM.....16-17

Electric boilers

•	Electric boilers EKCO.MN3/EKCO.M3	22
•	Electric boilers EKCO.LN3/EKCO.L3	23
•	Electric boilers EKD.M3	24
•	Electric boilers EKCO.T/EKCO.TM	25
•	Electric boilers EKP.LN2M	26



Domestic hot water cylinders



•	Vertical DHW cylinder	
	SWK	30
•	Vertical DHW cylinder	
	SW	31
	Vertical DHW cylinder	
	SB	32
	Vertical DHW cylinder	
	SE	33
	Vertical DHW cylinder	
	SWP	34
	Vertical DHW cylinder	
	SWPC	35
	Vertical combi cylinder	
	SWVPC	36
	CH buffer tank	
	SVK	37
	CH buffer tank	
	SV/SVW	38
	Accessories	39

Electric instantaneous water heaters 40 - 49

1955

•	Electric instantaneous water heaters EPS2/EPS2.P
•	Electric instantaneous water heaters EPO2
•	Electric instantaneous water heaters KDE3
•	Electric instantaneous water heaters KDE5
1	Electric storage water heaters POC 10 inox / POC 5 inox 48
•	Accessories 49

 ${\sf KOSPEL}$ Sp. z o.o. reserves the right to make technical changes aimed at improvement of products that will not be shown in this catalogue.



Heat pumps

We proudly present the complete Kospel heating system with heat pump, based on our years of experience in the heating industry. Thanks to our system, equipped with an inverter monoblock heat pump, DHW cylinder and central heating buffer tank, you can enjoy optimal thermal comfort in your home!

Our offer includes units with a power range to 23kW (A7, W35), as well as tanks tailored to the needs of your household. Enjoy the comfort and convenience provided by the Kospel heat pump heating system!





Heat pumps - worth knowing

A wide range of power output for outdoor units from 8 to 23 kW!






The ability to select an outdoor unit with the appropriate power will allow HPM2 heat pumps to provide heating for both small houses and larger residential buildings.

Complete packages with heat pumps

Thanks to the use of the HPM2 heat pump heating system, there is no need to worry about selecting additional devices.

The package includes optimally matched cylinders that ensure the most efficient operation of the system.



Weather control

Based on the external temperature, the heat pump automatically adjusts the operation of the system to maintain the desired temperature in the rooms. This provides high thermal comfort and costeffective operation.

Cooling function

The heat pump, when combined with underfloor heating or fan coil units, allows for the transfer of cool air into the rooms. This feature provides comfort even on hot, summer days.

Control of 2 heating circuits + DHW circuit

The HPM2 heat pump has the ability to control two independent heating circuits. This means that it will successfully heat mixed installations in the form of underfloor and radiator heating. Additionally, it heats the utility water in the DHW cylinder.




Silent operation



Appropriate design of the device and insulation of components ensures quiet operation.

High COP!



It is the conversion of 1 kWh of electricity consumed into heating energy that the heat pump transfers to our house.

Depending on the selected outdoor unit, HPM2 heat pumps have a COP value from 4.5 to even 4.76 (A7/W35). This means that one kW of consumed electricity allows you to get almost five times more thermal energy in your home from the supplied unit.

Manage your heat pump remotely

By using the C.MI2 internet module, you gain full control over the operation of the device, you can change settings and correct parameters using your smartphone.

You can also perform service diagnostics of the device remotely.





Thanks to warranty care "KOSPEL SAFE" you get a 5-year warranty on HPM/HPM2 heat pumps*

* Detailed warranty conditions are described in the warranty card.



Air-Water monoblock heat pump

HPM2.C - Heat pump system consisting of an **HPM02** outdoor unit and a 3 in 1 **HPMD** indoor unit for installation in new and modernized homes.





* detailed warranty conditions are described in the warranty card

HPMO2 outdoor unit - monoblock inverter heat pump

The most important advantages and functions:

- Energy class: A+++(35 °C)/A++ (55 °C)
- The EVI injection system ensures high operating efficiency and water temperature up to 60°C
- Wide operating range at outside air temperature from -25°C do +43°C
- Quiet operation of the device sound pressure level at a distance of 1 m: 52 to 56 dB (A) depending on the selected device power
- Surface cooling of rooms or cooperation with a fan coil
- Protection of the condensate against freezing
- Smooth power modulation ensures optimal operation depending on the heating needs:
 - HPM02-8: from 2,3 to 8,2kW (A7/W35)
 - HPM02-12: from 3,8 to 12,5kW (A7/W35)
 - HPM02-16/23: from 7 to 23kW (A7/W35)

НРМ02-8





HPM02-16/23

HPM02-12

The HPMD 3in1 indoor unit combines the functions of a hydraulic module with the system controller, DHW cylinder and the central heating buffer tank. Compact design enables easy installation of the device.



Hydraulic module

- Heat pump control panel.
- Electric heating unit
- Circulation pump.
- Three-way dividing valve
- Safety valve, electronic pressure gauge, automatic air vent
- Dirt separator
- Remote control (C.MI2 module)
- Cooperation with another heat source, e.g. a gas boiler
- The ability to connect an external UPS protection against freezing in the absence of power
- The possibility of cascading with the use of an external controller

DHW cylinder - 250 liters

- The amount of hot water optimal for 3-5 people
- Electronic anode (titanium)

CH buffer tank - 60 liters

- Supports defrosting of the heat pump as well as heating and cooling of rooms
- The partition prevents the mixing of hot water supplying the central heating system with cold water returning to the buffer



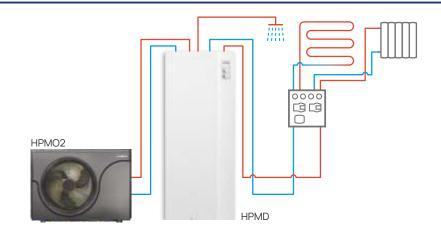




Technical data

Product code	Elements of the set	Max. heating power (kW)	Max. COP	Seasonal energy efficiency class	Max level of pressure / sound power dB (A)	Electric heating unit	Voltage	Rated current of the overcurrent circuit breaker	Minimum cross- section of the power cord
HPM2.C-8	HPMO2-8 i HPMD-8	8,2 (A+7/W35) 7,1 (A+2/W35) 5,8 (A-7/W35)	4,6 (A+7/W35) 4,01 (A+2/W35) 3,49 (A-7/W35)		52 from 1m / 60	6kW	400V 3N~ / 230 V~	3x16A / 40A	5x2,5mm ² / 3x6mm ²
HPM2.C-12	HPMO2-12 i HPMD-12	12,5 (A+7/W35) 11,3 (A+2/W35) 9,2 (A-7/W35)	4,75 (A+7/W35) 3,94 (A+2/W35) 3,37 (A-7/W35)	A+++ (W35) A++ (W55)	55 from 1m / 63	6kW	400V 3N~ / 230 V~	3x25A / 50A	5x2,5mm ² / 3x6mm ²
HPM2.C-16/23	HPM02-16/23 i HPMD-16	23,0 (A+7/W35) 20,5 (A+2/W35) 17,1 (A-7/W35)	4,76 (A+7/W35) 4,02 (A+2/W35) 3,47 (A-7/W35)		56 from 1m / 64	9kW	400 V 3N~	3x32A	5x2,5mm ²

Exemplary installation



HPM2.C sets

	Product code	Description	Elements of the set
	HPM2.C-8	 The heat pump system includes: HPM02-8 outdoor unit HPMD-8 "3in1" indoor unit outdoor and indoor temperature sensors and 2 heating circuit sensors 	HPM02-8 HPMD-8 sensor WE-019/05 - 2 pcs. sensor WE-027 sensor WE-033/02
E	HPM2.C-12	 The heat pump system includes: HPM02-12 outdoor unit HPMD-12 "3in1" indoor unit outdoor and indoor temperature sensors and 2 heating circuit sensors 	HPM02-12 HPMD-12 sensor WE-019/05 - 2 pcs. sensor WE-027 sensor WE-033/02
E CONTRACTOR	HPM2.C-16	 The heat pump system includes: HPM02-16/23 outdoor unit HPMD-16/23 "3in1" indoor unit outdoor and indoor temperature sensors and 2 heating circuit sensors 	HPM02-16/23 HPMD-16 sensor WE-019/05 - 2 pcs. sensor WE-027 sensor WE-033/02

Additional equipment

Product code	Picture	Description
C.MI2	Same	The C.MI2 internet module enables remote control of the heat pump's operation via the Internet using a computer, tablet or smartphone. The control is via a web browser, ensuring easy and intuitive operation and the use of all the advanced functions of the device driver
HP.FF		Vibro-isolating stand (base) for the heat pump 600x190x200 (2 pcs. in the set)
WE-019/05		Temperature sensor for heating circuits
HP.HS.24	Sa nen vez	24V humidity sensor to protect against the accumulation of moisture



Air-Water monoblock heat pump



HPM2.Z - Integrated set consisting of **HPM02** outdoor unit and **HPM12** indoor unit for installation in new and modernized installations.



* detailed warranty conditions are described in the warranty card

HPM02-8

HPM02-12

HPMO2 outdoor unit - monoblock inverter heat pump

The most important advantages and functions:

- Energy class: A+++(35 °C)/A++ (55 °C)
- The EVI injection system ensures high operating efficiency and water temperature up to 60°C
- Wide operating range at outside air temperature from -25°C do +43°C
- Quiet operation of the device sound pressure level at a distance of 1 m: 52 to 56 dB (A) depending on the selected device power
- Surface cooling of rooms or cooperation with a fan coil
- Protection of the condensate against freezing
- Smooth power modulation ensures optimal operation depending on the heating needs:
 - HPMO2-8: from 2,3 to 8,2kW (A7/W35)
 - HPM02-12: from 3,8 to 12,5kW (A7/W35)
 - HPM02-16/23: from 7 to 23kW (A7/W35)







HPM02-16/23

HPMI2 indoor unit - weather-controlled heating unit, equipped with a hydraulic group and electric heating unit.

Quick installation thanks to the matching elements placed in a compact housing



- Advanced control options:
 - weather control of heating
 - daily and weekly cycle of room temperature and domestic hot water regulation
 control of 2 heating circuits + DHW circuit
- Electric heating unit with automatic power modulation:
 3/6 kW in HPM02-8 end HPM02-12
 3/6/9 kW in HPM02-16/23
- Hydraulic group:
 - a three-way dividing valve that allows you to heat water in cooperation with DHW cylinder
 safety group expansion vessel with a capacity 12 l, safety valve, electronic pressure gauge, automatic air vent.
- Remote control via the Internet using the C.MI2 module (additional accessory).

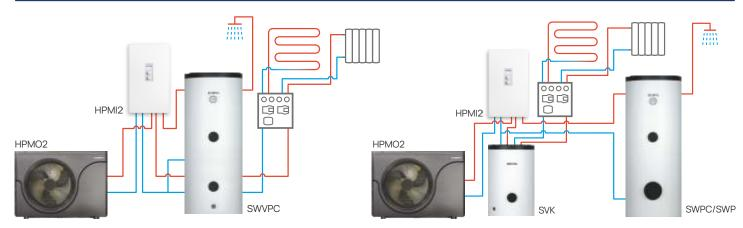




Technical data

Product code	Elements of the set	Max. heating power (kW)	Max. COP	Seasonal energy efficiency class	Max level of pressure / sound power dB (A)	Electric heating unit	Voltage	Rated current of the overcurrent circuit breaker	Minimum cross- section of the power cord
HPM2.Z-8	HPM02-8 HPMI2-8 WE-019/01 WE-019/05 x 2	8,2 (A+7/W35) 7,1 (A+2/W35) 5,8 (A-7/W35)	4,6 (A+7/W35) 4,01 (A+2/W35) 3,49 (A-7/W35)		52 from 1m / 60	6kW	400V 3N~ / 230 V~	3x16A / 40A	5x2,5mm² / 3x6mm²
HPM2.Z-12	HPM02-12 HPMI2-12WE- 019/01 WE-019/05 x 2	12,5 (A+7/W35) 11,3 (A+2/W35) 9,2 (A-7/W35)	4,75 (A+7/W35) 3,94 (A+2/W35) 3,37 (A-7/W35)	A+++ (W35) A++ (W55)	55 from 1m / 63	6kW	400V 3N~ / 230 V~	3x25A / 50A	5x2,5mm² / 3x6mm²
HPM2.Z-16/23	HPM02-16/23 HPMI2-16WE- 019/01 WE-019/05 x 2	23,0 (A+7/W35) 20,5 (A+2/W35) 17,1 (A-7/W35)	4,76 (A+7/W35) 4,02 (A+2/W35) 3,47 (A-7/W35)		56 from 1m / 64	9kW	400 V 3N~	3x32A	5x2,5mm ²





HPM2.V - exemplary installation

HPM2.P - exemplary installation

HPM2 Sets

	Product code	Description	Elements of the set
1 2	HPM2.V-8	The heat pump system includes: HPM2.Z-08 heat pump and a central heating / domestic hot water tank. SWVPC-250/60 (hot water for 4 people)	HPM02-8 HPM12-8 SWVPC-250/60
	HPM2.P-8	The heat pump system includes: the HPM2.Z-8 monoblock heat pump, the SWPC-300 DHW cylinder (hot water for 6 people) and SVK-100 buffer tank	HPM02-8 HPM12-8 SVK-100 SWPC-300
	HPM2.V-12	The heat pump system includes: HPM2.Z-12 heat pump and a central heating / domestic hot water tank. SWVPC-250/60 (hot water for 4 people)	HPM02-12 HPM12-12 SWVPC-250/60
	HPM2.P-12	The heat pump system includes: the HPM2.Z-12 monoblock heat pump, the SWPC-300 DHW cylinder (hot water for 6 people) and SVK-100 buffer tank	HPM02-12 HPM12-12 SVK-100 SWPC-300
	HPM2.P-16/23	A package containing a monoblock HPM2.Z-16/23 heat pump, the SWPC-300 DHW cylinder (hot water for 6 people) and SVK-100 buffer tank	HPM02-16/23 HPM12-16 SVK-100 SWPC-300

Additional equipment

Product code	Picture	Description
C.MI2	Sand	The C.MI2 internet module enables remote control of the heat pump's operation via the Internet using a computer, tablet or smartphone. The control is via a web browser, ensuring easy and intuitive operation and the use of all the advanced functions of the device driver
HP.FF		Vibro-isolating stand (base) for the heat pump 600x190x200 (2 pcs. in the set)
WE-019/01		Temperature sensor for storage tank / buffer
WE-019/05		Temperature sensor for heating circuits
HP.HS.24	Sa mu mu	24V humidity sensor to protect against the accumulation of moisture



Air-Water monoblock heat pump

HPM.Z - integrated set of the **HPMO** outdoor unit and the **HPMI2** indoor unit





* detailed warranty conditions are described in the warranty card

HPMO outdoor unit - monoblock inverter heat pump with EVI injection

- The EVI refrigerant vapor injection system ensures high efficiency and water temperature of 55°C
- Condensate drain protection against freezing
- Wide range of operation at outdoor air temperature from -20°C to +43°C
- Smooth power modulation in the range from 5.2 kW to 10.5 kW (A7/W35), ensures
 optimal operation depending on heating needs
- High COP 4.5 (A7/W35)





HPMI2 indoor unit - heating center with weather control, equipped with a hydraulic group and an electric heating unit



- Quick assembly, thanks to matching elements placed in a compact housing
- Advanced control possibilities:
- heating weather control
- daily and weekly temperature control cycle in the room and domestic hot water - control of 2 heating circuits + DHW circuit
- Electric heating unit with automatic power modulation 3/6 kW
- Hydraulic group:
 - three-way dividing valve
 - safety group expansion vessel with capacity of 12 l, safety valve, electronic pressure gauge, automatic air vent
- Remote control via the Internet module C.MI2 (additional equipment).





Technical data

Product code	Elements of the set	Max. heating power (kW)	Max. COP.	Energy efficiency class	Max pressure level - con. Q2 / sound power dB (A)	Electric heating unit	Voltage	Rated current of the overcurrent circuit breaker	Minimum cross- section of the power cord
	HPMO-10 HPMI2-6	10,5 (A+7/W35) 9,5 (A+2/W35)	4,5 (A+7/W35) 3.6 (A+2/W35)	A++ (VV35)	56 z odległości	6kW	230 V~	50 A	3 x 6 mm ²
HPM.Z-10	WE_010/01 9,5 (A	7,3 (A-7/W35)		A+ (W55)	1m / 64	OKVV	400 V 3N~	20 A	5 x 2,5 mm²





HPM.Z - exemplary installation

HPM.Z heat pump set

	Product code	Description	Elements of the set
HPM.Z-10		The heat pump system includes: HPM2.Z-10 heat pump and a central heating / domestic hot water tank. SWVPC-250/60	HPMO-10 HPMI2-6 SWVPC-250/60
	HPM.P-10	The heat pump system includes: the HPM2.P-10 monoblock heat pump, the SWPC-300 DHW cylinder and SVK-100 buffer tank	HPMO-10 HPMI2-6 SWPC-300 SVK-100

Additional equipment

Product code	Picture	Description
C.MI2	Sand	The C.MI2 internet module enables remote control of the heat pump's operation via the Internet using a computer, tablet or smartphone. The control is via a web browser, ensuring easy and intuitive operation and the use of all the advanced functions of the device driver
HP.FF		Vibro-isolating stand (base) for the heat pump 600x190x200 (2 pcs. in the set)
WE-019/01		Temperature sensor for storage tank / buffer
WE-019/05	\sim	Temperature sensor for heating circuits
HP.HS.24	Sty men wen	24V humidity sensor to protect against the accumulation of moisture



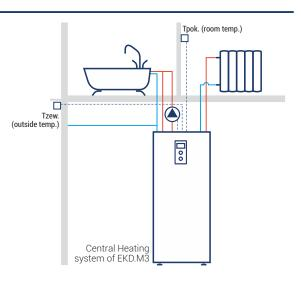
Did you know that electric heating is becoming increasingly popular? Modern technology, efficiency and maintenance-free operation make electric boilers are an excellent alternative to other types of appliances.

Furthermore, if you use renewable energy sources in the form of solar panels, your home can be heated in an economical way.



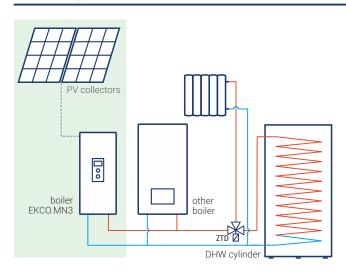
Modern electric heating

The diagram shows EKD.M3 in Central Heating system. The boiler also controls the circulation pump.



Electric boiler is a device which can be used for central heating system. Electric boiler in connection to PV installation ensures using free energy.

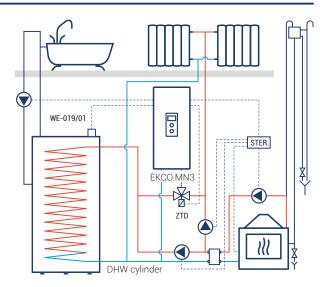
Free energy from PV installation



High operation comfort

Electric boiler may co-operate parallely with other gas boiler or oil boiler as an alternative heat source. Such installation is very useful in emergency situations or during the off-peak energy tariff.

Graph shows the co-operation of electric boiler with water jacket fireplace or with solid fuel boiler. Such compilation ensures low maintenance costs combined with high usage comfort.

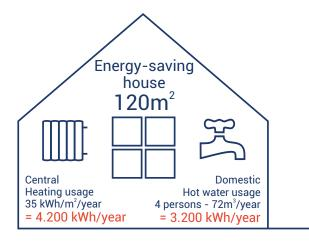


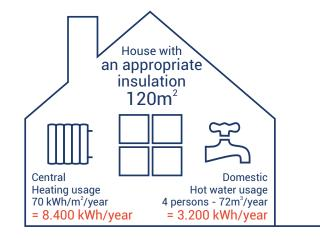



Costs of electric heating

Costs of electric heating depend on the insulation of building. It's also important to choose proper energy tariff.

The diagram shows an example of using energy in houses with the surface of 120m². For the calculation, it was adopted the using of 1,5m³ domestic hot water per 1 person.







()KOSPEL

Most important advantages **Electric boilers** Weather compensation with the function of automatic reaction to external temperature changes ensures the most energy-efficient operation of the boiler The possibility of programming room temperature daily and weekly EKCO.MN3 The possibility of water temperature control and turning-on circulation pump in accordance with the set daily and weekly programs EKCO.M3 The co-operation with any installation and a hot water cylinder Equipped with a circulation pump and an expansion vessel - 5 liters (EKCO.MN3) D Dimensions ready 50 (((•))) O 716 \bigcirc **Z** year* warranty Connections Gw 3/4"

Boilers with weather compensation.

Technical data

KCO.MN3 - model - with an expan	sion vessel						
Туре	Rated power	Rated voltage	Rated electrical energy demand (A)	Minimal wires cross-section (mm ²)			
EKCO.MN3 - 04/06/08	2/4/6/8 kW	230V~	8,7/17,4/26,1/34,8	3 x2,5/2,5/4/6			
EKCO. MIN3 - 04/00/08	2/4/0/0 KVV	400V 3~	5,8/8,7/11,6	5 x 2,5/2,5/2,5			
EKCO.MN3 - 12/16/20/24 12/16/20/24 kW 400V 3~ 3 x 17,4/23,1/28,8/34,6 5 x 2,5/4/4/6							
KCO.M3 - model - without an expa	ansion vessel						
Туре	Rated power	Rated voltage	Rated electrical energy demand (A)	Minimal wires cross-section (mm ²)			
EKCO.M3 - 04/06/08	2/4/6/8 kW	230V~	8,7/17,4/26,1/34,8	3 x 2,5/2,5/4/6			
ENGU.IVI3 - 04/00/08	2/4/0/8 KW	400V 3~	5,8/8,7/11,6	5 x 2,5/2,5/2,5			
EKCO.M3 - 12/16/20/24	12/16/20/24 kW	400V 3~	3 x 17,4/23,1/28,8/34,6	5 x 2,5/4/4/6			

93 4 159 connections Gw 3/4'

(distance ~159 mm) 316 ▶ 118

235

EKCO.MN3

inlet connection

outlet connection

powering cable lead-in point

Ο

▶ 74

191

EKCO.M3

Additional equipment

Туре	Photo	Description
CZUJNIK WE-019/01	O	Temperature sensor in DHW cylinder
ZAWÓR.KOT.VC6013	*	Three-way valve - 3/4" for the co-operation with DHW cylinder



Electric boilers Automatically modulates the power of immersion heaters dependent on the heat demand Panel control allows heating water temperature range from 20 to 85°C EKCO.LN3 Co-operation with central heating and DHW cylinder EKCO.L3 Equipped with an expansion vessel - 5 liters and circulation pump (EKCO.LN3) In cooperation with a hot water cylinder there is possible water temperature control and turning-on circulation pump in accordance with the set daily and weekly programs Dimensions read 0 716 \bigcirc Connections Gw 3/4" **Z** vear warrantv inlet connection outlet connection powering cable lead-in point Boilers in basic configuration. 93 159 118 74 connections Gw 3/4" 235 191 (distance ~159 mm) 316 EKCO.LN3 EKCO.L3

Most important advantages

Technical data

EKCO.LN3 - model - with an expa	nsion vessel			
Туре	Rated power	Rated voltage	Rated electrical energy demand (A)	Minimal wires cross-section (mm ²)
EKCO.LN3 - 04/06/08	2/4/6/8 kW	230V~	8,7/17,4/26,1/34,8	3 x 2,5/2,5/4/6
ERCO.EN3 - 04/00/08	2/4/0/0 KVV	400V 3~	5,8/8,7/11,6	5 x 2,5/2,5/2,5
EKCO.LN3 - 12/16/20/24	12/16/20/24 kW	400V 3~	3 x 17,4/23,1/28,8/34,6	5 x 2,5/4/4/6
KCO.L3 - model - without an exp	bansion vessel			
Туре	Rated power	Rated voltage	Rated electrical energy demand (A)	Minimal wires cross-section (mm²)
EKCO.L3 - 04/06/08	2/4/6/8 kW	230V~	8,7/17,4/26,1/34,8	3 x 2,5/2,5/4/6
ENGULS - 04/00/08	2/4/0/8 KVV	400V 3~	5,8/8,7/11,6	5 x 2,5/2,5/2,5
EKCO.L3 - 12/16/20/24	12/16/20/24 kW	400V 3~	3 x 17,4/23,1/28,8/34,6	5 x 2,5/4/4/6

Additional equipment

Туре	Photo	Description
CZUJNIK WE-019/01	0	Temperature sensor in DHW cylinder
ZAWÓR.KOT.VC6013		Three-way valve - 3/4" for the co-operation with DHW cylinder

Boilers should be additionally equipped with room thermostat regulators, which ensures cost-efficient and user-friendly operation.



EKD.M3

Most important advantages

- The entire boiler room integrated in one housing contains electric boiler with weather control, hot water tank with capacity 130l, expansion vessels and other necessary fittings
- It does not take much space, modern compact design easy to assemble
- Weather compensation ensures automatic boiler respond to the changes of outside temperature. This allows for maintenance-free and energy efficient boiler operation
- The boiler control allows you to program the running time and the water temperature in the tank according to your individual needs, which ensures the most economical use of the appliance
- The possibility to set daily and weekly temperature
- The possibility to set temperature in domestic hot water storage tank and turn on the circulation pump

Dimensions

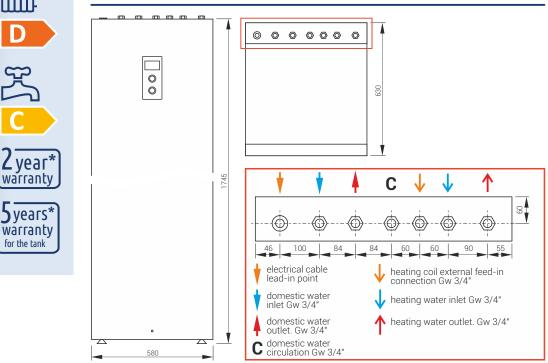
ready

(((•)))

vear warranty

years*

for the tank



Technical data

storage tank.

built in weather

compensation and domestic hot water

Bi-functional boiler with

I	Model EKD.M3 - bi-functional boiler with weather compensation								
	Туре	Rated power / Rated current		Rated electrical energy demand (A)	Minimal wires cross- section (mm²)	Domestic water exchanger heating time ∆t 40°C (min.)	Anode type		
_	EKD.M3 - 04/06/08	4/6/8 kW	230V~	17,4/26,1/34,8	3 x 2,5/4/6	107/72/54	AMW.660		
	LKD.1013 - 04/00/00		400V 3~	5,8/8,7/11,6	5 x 2,5/2,5/2,5				
	EKD.M3 - 12/16/20/24	12/16/20/24 k	W / 400V 3~	3 x 17,4/23,1/28,8/34,6	5 x 2,5/4/4/6	36/29/24/18	AMW.660		

EKCO.T EKCO.TM



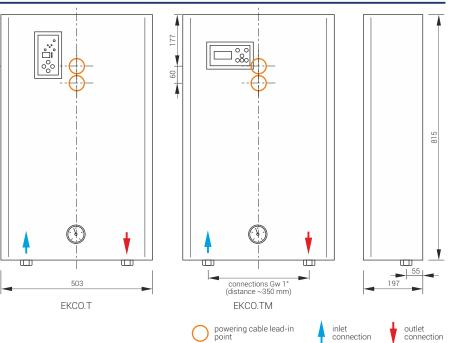
Most important advantages

- EKCO.T model high power boiler, intended for central heating system and hot water cylinders
- EKCO.TM model high power boiler with weather compensation can work on one or two central heating systems and also with hot water cylinder
 - Can co-operate with other boilers in cascade connection (EKCO.TM as a master boiler, EKCO.T as a slave boiler)
- Temperatre range available: from 40°C to 85°C
- High power boilers are equipped with two heating elements to extend the lifespan of the unit
- EKCO.T boilers should be additionally equipped with room thermostat regulators, which ensure cost-efficient and user friendly operation
- Water temperature in cylinder can be set on the front panel if the WE-008 temperature sensor is applied

Dimensions

177

09



High power boilers.

Technical data EKCO.T - high power boilers in basic configuration

Туре	Rated power / Rated voltage	Rated electrical energy demand (A)	Minimal wires cross-section (mm ²)
EKCO.T-30	30kW /400V 3N~	3x43,3	5x10
EKCO.T-36	36kW /400V 3N~	3x52	5x10
EKCO.T-42	42kW /400V 3N~	3x60,6	5x10
EKCO.T-48	48/kW /400V 3N~	3x69,3	5x16

Please, note! EKCO.T boilers must be additionally equipped with temperature sensor, and in case of co-operation with water cylinder with three-way valve and temperature sensor WE-008.

EKCO.TM - high power boilers with weather compensation

Rated power / Rated voltage	Rated electrical energy demand (A)	Minimal wires cross-section (mm ²)
30kW /400V 3N~	3x43,3	5x10
36kW /400V 3N~	3x52	5x10
42kW /400V 3N~	3x60,6	5x10
48/kW /400V 3N~	3x69,3	5x16
	36kW /400V 3N~ 42kW /400V 3N~ 48/kW /400V 3N~	36kW /400V 3N~ 3x52 42kW /400V 3N~ 3x60,6

Please, note! In case of co-operation with water cylinder EKCO.TM boilers must be additionally equippd with valve and temperature sensor WE-008.

Additional equipment

Туре	Photo	Description
CZUJNIK WE-008	0	temperature sensor for EKCO.T and EKCO.TM (to measure temperature in cylinder)



EKP.LN2M



Most important advantages

Central Heating

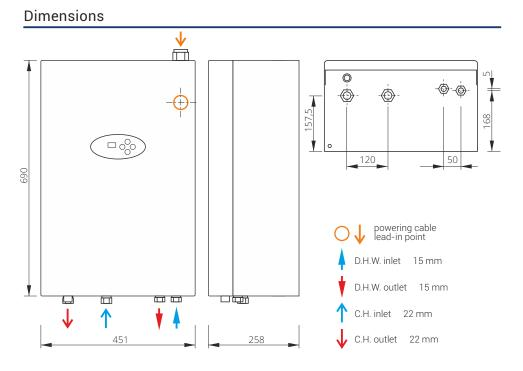
Electric boiler with weather copensation

- Automatic modulation of the heater power depending on the temporary heat demand in heated rooms
- Electronic control panel
- Water temperature control in the central heating circuit in the range of 20-85°C
- Cooperation with any central heating installation
- Efficient circulation pump
- Expansion vessel with a capacity of 6 L
- Possibility to connect power and signal cables from the top and rear of the device
- Outside temperature sensor

D.H.W.

- Electronic control ensures precise temperature regulation
- Possibility to set the temperature in the range of 30-60 $^{\circ}\mathrm{C}$ with an accuracy of 1 $^{\circ}\mathrm{C}$
- While providing D.H.W energy class A
- Preview of inlet and outlet water temperature, flow rate and currently selected power
- Possibility to reheat pre-heated water supply water temperature max. up to 60°C

Combi boiler for central heating and domestic hot water



Technical data

Туре	Rated power	Rated voltage	Pressure C.H./D.H.W. (Mpa)	Rated electrical energy demand (A)	Minimal wires cross-section (mm²)	Efficiency D 30°C (l/min.)
EKP.LN2M-11	11 kW	230V~	0,05-0,3 / 0,1-1,0	52,2	3 x 16	5,3
EKP.LN2M-13	13,2 kW	230V~	0,05-0,3 / 0,1-1,0	57,5	3 x 16	6,3
EKP.LN2M-18	18 kW	400V 3~	0,05-0,3 / 0,1-1,0	3 x 26,3	5 x 4	8,7
EKP.LN2M-24	24 kW	400V 3~	0,05-0,3 / 0,1-1,0	3 x 34,6	5 x 6	11,6







DHW cylinders and buffer tanks

The KOSPEL DHW cylinders are characterised by high quality, durability and innovative solutions which are the result of many years of experience in the production of DHW cylinders and buffer tanks.

They are manufactured from top quality selected materials.





SWK



Cylinders with a single heating coil, all connections at the top side only. Dedicated for installation under wall-hanged central heating boiler.

Most important advantages

Energy efficiency class A

- SWK A cylinder ensures highest thermal insulation class
- heat losses are reduced up to 50%! Comparing to efficiency class C it saves up to 320 kWh annually

High thermal insulation and esthetics

- a class 65 mm insulation, made of polyurethane foam
- esthetic design and resistance to mechanical damage as cylinder's casing is made out of solid ABS material

Advanced production technology

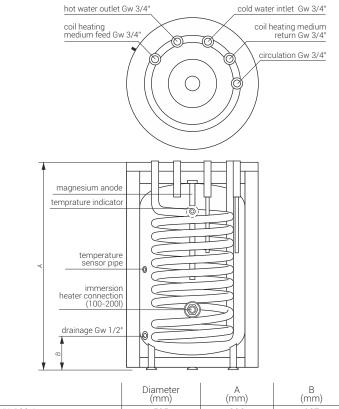
- automation provides full repeatibility of the process and high precision
- evenly applied layer of enamel with optimal thickness creates the highest quality protection against corrosion

Unbeatable quality

- products are made of the steel grades selected by our verified suppliers
- each device undergoes leakage tests and coating checks quality control

Dimensions

type SWK



	Diameter (mm)	A (mm)	B (mm)
SWK-100.A	595	906	127
SWK-120.A	595	1018	127
SWK-140.A	595	1140	127

Technical data

Туре	Storage capacity (I)	Surface area of coil (m²)	Rated pressure (storage / coil) (MPa)	Power of coil ** (kW)	Thickness / material / type of insulation (mm) ***	Stand-by-losses (W)****	Anode type
SWK-100.A	97	0,82	0,6 / 1,0 MPa	25	65/PUR/NR	33	AMW.M8.450
SWK-120.A	111	1,0	0,6 / 1,0 MPa	30	65/PUR/NR	36	AMW.M8.450
SWK-140.A	134	1,1	0,6 / 1,0 MPa	32	65/PUR/NR	38	AMW.M8.450

** Following parameters 80/10/45°C – (heating water temp./ feed water temp./ domestic water temp.), flow rate of heating water though the coil 2,5 m³/h.

*** Insulation: R- removable, NR- not removable.

**** In line with EU Commission resolution no. 812/2013, 814/2013.



SW



Cylinders with heating coil, perfect to co-operate with central heating boiler

Additional equipment

Following immersion heaters can be installed in all models: GRW-1,4kW/230V; GRW-2,0kW/230V; GRW-3,0kW/230V; GRW-4,5kW/400V. Immersion heater GRW-6.0kW/400V can be installed in cylinders from capacity of 250I.

Technical data

Туре	Capacity (I)	Surface area of heat exchange (m²)	Rated pressure (cylinder / coil) (MPa)	Power of cylinder** (kW)	Thickness / material / (mm) ***	Stand-by losses**** (W)	Anode type
SW-100	105	0,8	0,6 / 1,0	24	53 / PUR / NR	39	AMW.660
SW-120	124	1,0	0,6 / 1,0	30	53 / PUR / NR	43	AMW.800
SW-140	134	1,0	0,6 / 1,0	30	53 / PUR / NR	47	AMW.800
SW-200	204	1,1	0,6 / 1,0	32	65 / PUR / NR	59	AMW.M8.450
SW-250	250	1,2	0,6 / 1,0	35	67 / EPS / R	88	AMW.M8.450
SW-300	300	1,5	0,6 / 1,0	45	67 / EPS / R	94	AMW.M8.400
SW-500	465	2,25	0,6 / 1,0	65	100 / EPS / R	82	AMW.M8.500

** Following parameters 80/10/45°C (heating water temp./ feed water temp./ domestic water temp.), flow rate of heating water though the coil 2,5 m³/h.

*** Insulation: R- removable, NR- not removable.

**** In line with EU Commission resolution no. 812/2013, 814/2013.

Most important advantages

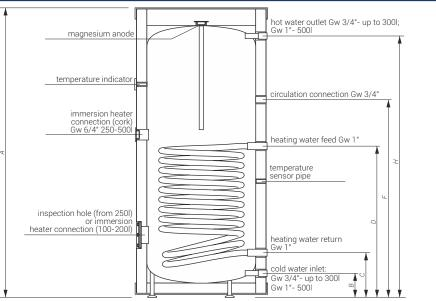
Advanced production technology

- automation provides full repeatibility of the process and high precision
- evenly applied layer of enamel with optimal thickness creates the highest quality protection against corrosion

Unbeatable quality

- products are made of the steel grades selected by verified suppliers
- each device undergoes leakage tests and coating checks quality control

Dimensions



	Diameter (mm)	A (mm)	B (mm)	C (mm)	D (mm)	E (mm)	F (mm)	G (mm)	H (mm)	l (mm)
SW-100	500	1200	112	240	753	-	851	-	1065	-
SW-120	500	1365	112	240	851	-	916	-	1235	-
SW-140	500	1435	112	240	851	-	1065	-	1305	1200
SW-200	595	1610	127	258	813	-	903	-	1464	1334
SW-250	695	1380	127	241	740	-	841	-	1230	1116
SW-300	695	1615	127	241	852	-	953	-	1464	1350
SW-500	854	1800	136	266	990	-	1220	-	1584	1453



SB



Most important advantages

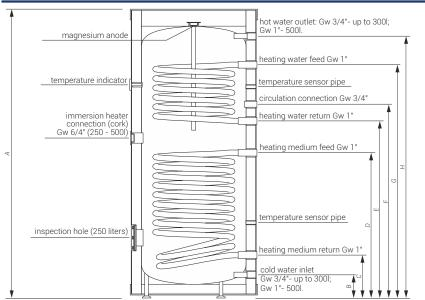
Advanced production technology

- automation provides full repeatibility of the process and high precision
- evenly applied layer of enamel with optimal thickness creates the highest quality protection against corrosion

Unbeatable quality

- products are made of the steel grades selected by our verified suppliers
- each device undergoes leakage tests and coating checks quality control

Dimensions



B (mm)

127

127

127

136

A (mm)

1610

1380

1615

1800

D (mm)

813

628

852

990

F (mm)

993

837

1071

1220

E (mm)

903

747

981

1115

G (mm)

1290

1079

1313

1448

H (mm)

1464

1230

1464

1584

(mm)

1334

1116

1350

1453

C (mm)

258

241

241

266

Cylinders with double heating coil, perfect to co-operate with central heating boiler and solar collectors

Additional equipment

Following immersion heaters can be installed in all models: GRW-1,4kW/230V; GRW-2,0kW/230V; GRW-3,0kW/230V; GRW-4,5kW/400V. Immersion heater GRW-6.0kW/400V can beinstalled in cylinders from capacity of 250I.

Technical data

Туре	Storage (I)	Surface area of coil lower / upper (m²)	Rated pressure (cylinder / coil) (MPa)	Power of coil lower / upper ** (kW)	Thickness / insulation material ***(mm)	Stand- by losses **** (W)	Anode type
SB-200	204	1,1 / 0,75	0,6 / 1,0	32 / 22	65/PUR/NR	59	AMW.M8.400
SB-250	246	1,0 / 0,8	0,6 / 1,0	30 / 24	67/EPS/R	90	AMW.M8.400
SB-300	296	1,5 / 0,8	0,6 / 1,0	45 / 24	67/EPS/R	96	AMW.M8.500
SB-500	455	2,25 / 1,04	0,6 / 1,0	65 / 30	100/EPS/R	84	AMW.M8.590

Diameter (mm)

595

695

695

854

SB-200

SB-250

SB-300

SB-500

** Following parameters 80/10/45°C (heating water temp./ feed water temp./ domestic water temp.), flow rate of heating water though the coil 2,5 m³/h.

*** Insulation: R- removable, NR- not removable

**** In line with EU Comission resolution, no. 812/2013,814/2013.



SE



Vertical hot water cylinders perfect to store domestic hot water

Additional equipment

Immersion heaters can be installed in the cylinder.
GRW-1,4kW/230V; GRW-2,0kW/230V;
GRW-3,0kW/230V; GRW-4,5kW/400V
for all capacities, and GRW-6,0kW/400V
in capacities from 250l.
Flansza.GRW / Flansza.GRW.800-1000– flange
plug with the connection for immersion heater
(from 250 l.), max. rated power - 6,0kW

Most important advantages

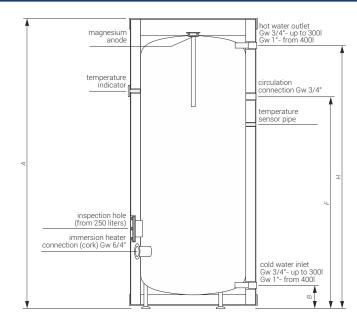
Advanced production technology

- automation provides full repeatibility of the process and high precision
- evenly applied layer of enamel with optimal thickness creates the highest quality protection against corrosion

Unbeatable quality

- products are made of the steel grades selected by our verified suppliers
 - each device undergoes leakage tests and coating checks quality control
- High quality thermal insulation and esthetic design
 - effective thickness of thermal insulation minimises energy losses
- esthetic design and resistance to mechanical damage as it's made out of solid ABS material

Dimensions



	Diameter (mm)	A (mm)	B (mm)	C (mm)	D (mm)	E (mm)	F (mm)	G (mm)	H (mm)	l (mm)
SE-140	500	1435	111	-	-	-	993	-	1301	-
SE-200	595	1610	127	-	-	-	1109	-	1464	-
SE-250	695	1380	127	-	-	-	943	-	1230	-
SE-300	695	1615	127	-	-	-	1093	-	1464	-
SE-400	755	1660	124	-	-	-	1125	-	1507	-
SE-500	854	1800	136	-	-	-	1220	-	1584	-

Technical data

Туре	Storage capacity (I)	Rated pressure (tank) (MPa)	Stand-by losses ** (W)	Thickness / material / type of insulation (mm) ***	Anode type
SE-140	140	0,6	47	53/PUR/NR	AMW.400
SE-200	210	0,6	59	65/PUR/NR	AMW.M8.450
SE-250	255	0,6	85	67/EPS/R	AMW.M8.450
SE-300	305	0,6	92	67/EPS/R	AMW.M8.450
SE-500	485	0,6	83	100/EPS/R	AMW.M8.400

** Following parameters 80/10/45°C – (heating water temp./feed water temp./domestic water temp.), flow rate of heating water through the coil 2,5 m³/h.
*** Insulation: R-removable, NR- not removable.

()KOSPEL

SWP



Cylinders with a very big heating coil, perfect for co-operation with the heat pump

Most important advantages

Large coil area

- heating coil with a large area
 - 2,1 m² SWP-200 2,6 m² SWP-300

heat pump compatible

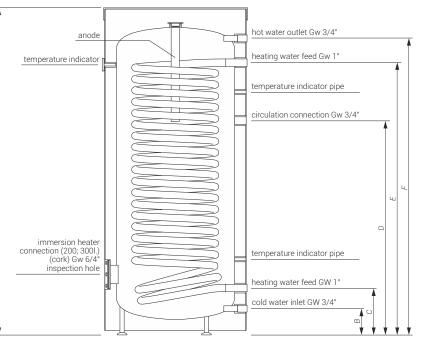
Advanced production technology

- automation provides full repeatibility of the process and high precision
- evenly applied layer of enamel with optimal thickness creates the highest quality . protection

Unbeatable quality

- products are made of the steel grades selected by our verified suppliers
- each device (100%) undergoes leakage tests and coating checks quality control

Dimensions



Additional equipment

Immersion heaters: GRW-1,4kW/230V;
GRW-2,0kW/230V; GRW-3,0kW/230V;
GRW-4,5kW/400V (SWP-200, SWP-300),
GRW-6,0kW/400V (SWP-300)

	Diameter (mm)	A (mm)	B (mm)	C (mm)	D (mm)	E (mm)	F (mm)
SWP-200	595	1610	127	258	993	1290	1464
SWP-300	695	1615	127	241	1071	1313	1464

Technical data

Туре	Capacity (I)	Surface area of coil (m²)	Rated pressure (cylinder / coil) (MPa)	Power of coil ** (kW)	Thickness / insulation material *** (mm)	Stand-by losses **** (W)	Anode type
SWP-200	199	2,1	0,6 / 1,0	60 / 18	65/PUR/NR	59	AMW.M8.400
SWP-300	310	2,6	0,6 / 1,0	70 / 21	67/PUR/NR	59	AMW.M8.500

* Detailed warranty conditions are described in the warranty card.

** Following parameteres 80/10/45°C / 55/10/45°C (heating water temp. / feed water temp. / DHW temp.), flow rate of heating water through the coil 2,5 m³/h.

*** Insulation: R - removable, NR - not removable.

**** In line with EU Commission resolution no. 812/2013, 814/2013.



SWPC



Cylinders with a very big heating coil, perfect for co-operation with the heat pump

Additional equipment

Grzałki elektryczne: GRW-1,4kW/230V; GRW-2,0kW/230V; GRW-3,0kW/230V; GRW-4,5kW/400V Flansza.GRW - flange plug with the connection for immersion heater, max. rated power - 4,5kW

Technical data

Туре	Capacity (I)	Surface area of coil (m²)	Rated pressure (cylinder / coil) (MPa)	Power of coil ** (kW)	Thickness / insulation material *** (mm)	Stand-by losses **** (W)	Anode type
SWPC-300	305	4,22	0,6 / 1,0	120/36	67/PUR/NR	61	AMW.M8.590

* Detailed warranty conditions are described in the warranty card.

** Following parameteres 80/10/45°C / 55/10/45°C (heating water temp. / feed water temp. / DHW temp.), flow rate of heating water through the coil 2,5 m³/h.

Large coil area

- double heating coil with a surface of 4,22 m²
- heat pump compatible.

Advanced production technology

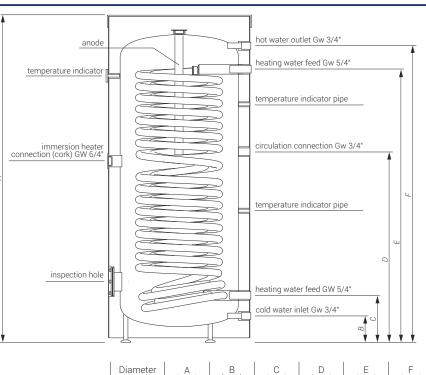
- automation provides full repeatibility of the process and high precision
- evenly applied layer of enamel with optimal thickness creates the highest quality protection

Unbeatable quality

- products are made of the steel grades selected by our verified suppliers
- each device (100%) undergoes leakage tests and coating checks quality control

Dimensions

SWPC-300



(mm)

127

(mm)

1615

(mm)

237

(mm)

953

(mm)

1354

*** Insulation: R - removable, NR - not removable.

(mm)

695

**** In line with EU Commission resolution no. 812/2013, 814/2013.



(mm)

1464

Most important advantages

The "all in one" combination tank

SWVPC



The combination tank combines a hot water exchanger and a central heating buffer tank to support space heating and cooling. The tank has a double coil "Double Coil" with an area of 2,7 m²

Additional equipment

Immersion heaters can be installed in the cylinder: GRW-1,4kW/230V; GRW-2,0kW/230V; GRW-3,0kW/230V; GRW-4,5kW/400V

Most important advantages

Double Coil

 special design - two coils connected by a manifold provide a large flow and heating surface, which guarantees the highest efficiency of the pump's operation

Full baffle insulation

• the baffle in the central heating buffer tank prevents mixing of hot water supplying the central heating system with the cool water returning to the buffer.

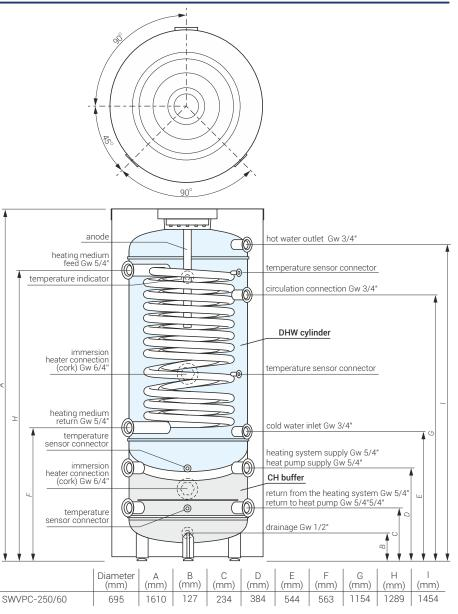
Performance and compactness all in one

• the compact design allows for simplified installation in small or sparse positioned rooms, and the capacity provides the comfort of hot water domestic hot water even for a family of 4

Reinforced casing

• the ABS plastic housing is durable and protects the tank from damage mechanical damage, and the material does not age during years of use

Dimensions



Technical data

Product code	Storage capacity full / DHW / CH / c.o. (I)	Surface area of heat transfer (m²)	Rated pressure (DHW cylinder / CH buffer) (Mpa)	Power of cylinder** (kW	Thickness/ insulation material (mm)***	Stand-by losses (W) ****	Anode type
SWVPC-250/60	295/235/60	2,7	0,6 / 0,3	75 / 23	67/PUR/NR	56	AMW.M8.500

* Detailed warranty conditions are described in the warranty card.

** Following parameteres 80/10/45°C / 55/10/45°C (heating water temp. / feed water temp. / DHW temp.), flow rate of heating water through the coil 2,5 m³/h.

*** Insulation: R - removable, NR - not removable.

**** In line with EU Commission resolution no. 812/2013, 814/2013.



CH buffer tanks, not enamelled

SVK



Most important advantages

Energy classA

SVK buffer tank ensures highest energy class.

very high thermal insulation class reduces heat losses up to 50%! Comparing to efficiency class C it saves up to 320 kWh annually

High thermal insulation and esthetics

- a class 65 mm insulation, made of polyurethane foam
- esthetic design and resistance to mechanical damage as cylinder's casing is made out of solid ABS material

Unbeatable quality

- products are made of the steel grades selected by our verified suppliers
- each device undergoes leakage tests and coating checks quality control

Easy installation

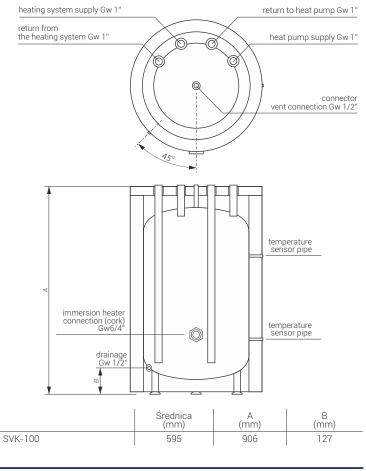
CH connections directed up allow for easier connection to the installation of heat pump

Dimensions



00

Ο



Additional equipment

Immersion heaters can be installed in the cylinder: GRW-1,4kW/230V; GRW-2,0kW/230V; GRW-3,0kW/230V; GRW-4,5kW/400V

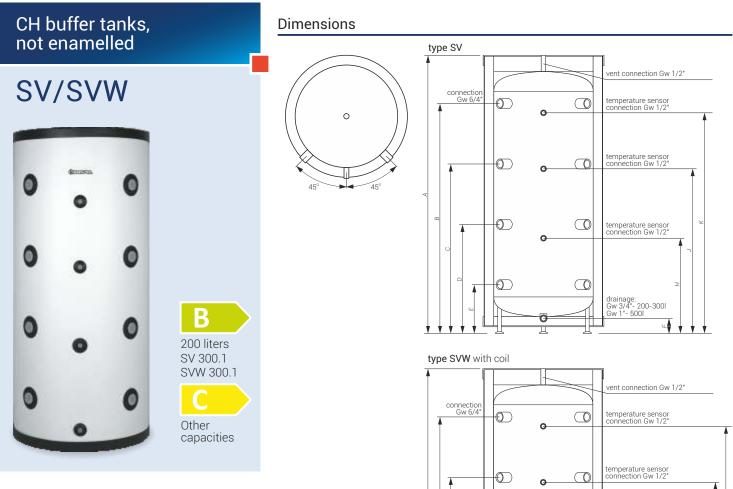
Technical data

Туре	Storage capacity	Rated pressure	Thickness / material / type of insulation **	Stand-by-losses ***
	(I)	(MPa)	(mm)	(W)
SVK-100	104	0,6 MPa	65/PUR/NR	27

** Insulation: R- removable, NR- not removable

*** In line with EU Comission resolution, no. 812/2013, 814/2013.





Ideal to store domestic hot water from different sources of heat eg. 2 central heating boilers and solar collectors

	Diameter (mm)	A (mm)	B (mm)	C (mm)	D (mm)	E (mm)	F (mm)	G (mm)	H (mm)	l (mm)	J (mm)	K (mm)
SV-200	595	1616	1322	970	618	266	125	-	554	-	911	1239
SV-300.1	692	1596	1338	973	611	249	126	-	544	-	940	1249
SV-500	854	1761	1446	1051	656	261	130	-	629	-	1064	1379
SVW-200	595	1616	1322	970	618	266	125	256	554	811	911	1239
SVW-300.1	692	1596	1338	973	611	249	126	239	544	850	940	1249
SVW-500	854	1761	1446	1051	656	261	130	251	629	974	1064	1379

coil connection - Gw 1"

temperature sensor connection Gw 1/2"

coil connection - Gw 1"

drainage: Gw 3/4"- 200-300l Gw 1"- 500l

(0)

O

O.

O

Ð

Ó

Technical data

Туре	Capacity (I)	Surface area of coil (m²)	Rated pressure (cylinder / coil) (MPa)	Thickness/insulation material*** (mm)	Stand- by losses** (W)
SV-200	210	-	0,6 / -	65/PUR/NR	59
SV-300.1	312	-	0,6 / -	67/PUR/NR	62
SV-500	485	-	0,6 / -	100/EPS/R	83
SVW-200	204	0,75	0,6 / 1,0	65/PUR/NR	59
SVW-300.1	312	1,5	0,6 / 1,0	67/PUR/NR	62
SVW-500	465	2,25	0,6 / 1,0	100/EPS/R	82

** In line with EU Commission resolution no. 812/2013, 814/2013.

*** Insulation: R-removable, NR-not removable.



Cylinder accessories





ltem	Description
ANODA.AMW.570	Magnesium anode AMW 31x570 with cork 5/4"
ANODA.AMW.660	Magnesium anode 21x660 with cork 3/4""
ANODA.AMW.760	Magnesium anode AMW 31x760 with cork 5/4"
ANODA.AMW.800	Magnesium anode AMW 21x840 with cork 3/4"
ANODA.AMW.M8.400	Magnesium anode AMW 40x400 M8
ANODA.AMW.M8.450	Magnesium anode AMW 33x450 M8
ANODA.AMW.M8.500	Magnesium anode AMW 40x500 M8
ANODA.AMW.M8.590	Magnesium anode AMW 40x590 M8
ANODA.ELEKTRONICZNA.L380.PL	Electronic anode (titanium) L380, with cork 6/4" for cylinders up to 500 liters
ANODA.ELEKTRONICZNA.L430.PL	Electronic anode (titanium) L430, with cork 5/4" for enamelled cylinders capacity 800I and 1000I
FLANSZA.GRW	Flange plug of vertical standing cylinders from 250l to 500l with the connection for immersion heater Gw 6/4"
GRZAŁKA.GRW-1.4	Immersion heater with a thermostat GRW-1,4kW/230V, 6/4"
GRZAŁKA.GRW-2.0	Immersion heater with a thermostat GRW-2,0kW/230V, 6/4"
GRZAŁKA.GRW-3.0/230V	Immersion heater with a thermostat GRW-3,0kW/230V, 6/4"
GRZAŁKA.GRW-4,5/400V	Immersion heater with a thermostat GRW-4,5kW/400V, 6/4"
GRZAŁKA.GRW-6,0/400V	Immersion heater with a thermostat GRW-6,0kW/400V, 6/4"
KLUCZ.SWK	Cork spanner 6/4" or to immersion heater (for cylinders in class A) - WMD-216
KLUCZ.KORKA	Cork spanner 6/4" - WMD-145
WIESZAK.WMD-019	Hanger for horizontal exchangers



KOSPEL water heaters are the ideal solution for homes and offices. Our products are distinguished by their high A-class energy efficiency. The small size of the heaters allows installation close to the consumption points which ensures maximum use of energy without transmission losses.


Save energy and money with KOSPEL water heaters.





Electric instantaneous water heaters - worth to know

Energy consumption only at the time of use



Do not lose heat in the tank!

The average commercially available storage heater capacity heater (80l) generates an energy loss of approximately 1.5kWh/24h.

By replacing it with an instantaneous water heater you can save up to 550 kWh a year!

Comfortable and low electricity consumption

Electric instantaneous water heaters offer an energy efficient way to heat water. They ensure low heat losses and low electricity consumption.



Safety

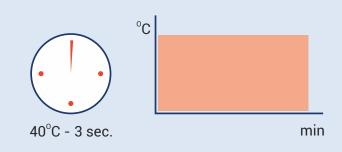
Electric instantaneous water heaters are clean and they are safe in operation.

Low installation cost

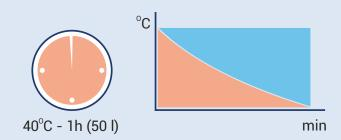
Electric instantaneous water heaters are easy to install, they do not require an additional gas connection or chimney.

Hot water immediately and with no limits

Electric instantaneous water heaters ensure hot water immediately and users are not limited to the hot water stored in the tank.



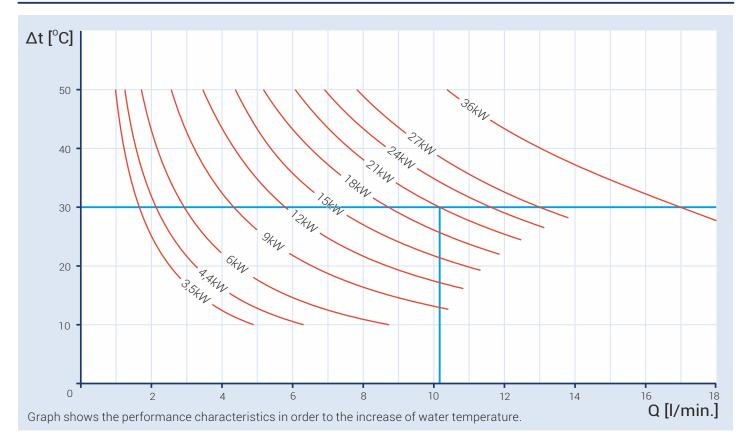
In storage water heaters, hot water is limited, after the use of water, it's necessary to wait for another fill.







Performance characteristics of electric instantaneous water heaters



Fine-stream spray head

Guarantees comfortable use and savings up to 50%.







Small in size, inexpensive to install, ideal for summer houses, offices or bars.

EPS2.P



Application





Most important advantages

EPS2

Mixer tap included in the set

- nonpressure appliance
- three-way tap included in the set

Fine-stream spray head

- comfortable use
- savings on water and energy up to 50%

Power switch

the power switch in 5,5kW / 4,4kW

Supply cord

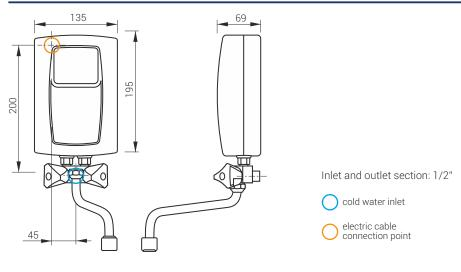
- connecting cord 1,2 m
- connection to the electrical terminal block

EPS2.P

Fine-stream spray head

- comfortable use
- savings on water and energy up to 50%
- Mixer tap included in the set
- nonpressure appliance
- three-way tap included in the set

Dimensions



Туре	Rated power / Rated voltage	Supply water pressure (MPa)	Rated current (A)	Min. connecting wires section (mm²)	Efficiency (∆t=30°) (l/min.)
EPS2-3,5	3,5 kW / 230V~	0,12 - 0,6	15,2	3 x 1,5	1,7
EPS2-4,4	4,4 kW / 230V~	0,12 - 0,6	19,1	3 x 2,5	2,1
EPS2-5,5	5,5 kW / 230V~	0,12 - 0,6	23,9	3 x 2,5	2,6
EPS2.P-4,4	4,4 kW / 230V~	0,12 - 0,6	19,1	3 x 2,5	2,1
EPS2.P-5,5	5,5 kW / 230V~	0,12 - 0,6	23,9	3 x 2,5	2,6



EPO2



EP02-6.2 - possibility to connect to: 1-phase 230~ installation 2-phase 3-phase 400V 2N~ installation

Application







180

Most important advantages

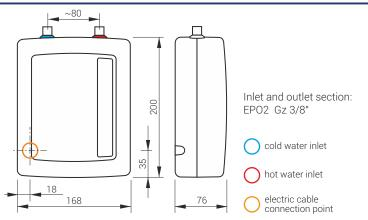
Universal mounting

• can be installed in any position, above or below the sink

Fine-stream spray head

- comfortable use
- savings on water and energy up to 50%

Dimensions



Туре	Rated power / Rated voltage	Supply water pressure (MPa)	Rated current (A)	Min. connecting wires section (mm²)	Efficiency (∆t=30°) (l/min.)
EP02-3	3,5 kW / 230V~	0,12 - 0,6	15,2	3 x 1,5	1,7
EP02-4	4,4 kW / 230V~	0,12 - 0,6	19,1	3 x 2,5	2,1
EP02-5	5,5 kW / 230V~	0,12 - 0,6	23,9	3 x 2,5	2,7
EP02-6.2	6,0 kW / 230V~ or 400V 2N~	0,12 - 0,6	26,1 / *13	3 x 4 / *4 x 2,5	2,9





Technical data

Туре	Rated power / Rated voltage	Supply water pressure (MPa)	Rated current (A)	Min. connecting wires section (mm²)	Efficiency (Δt=30°) (l/min.)
KDE3-09/12/15	9/11/12/15 kW / 400V 3~	0,1 - 1,0	3x13,0/15,9/17,3/21,7	4 x 1,5/2,5/2,5/2,5	4,3/5,2/5,8/7,2
KDE3-18/21/24	17/18/21/24 kW / 400V 3~	0,1 - 1,0	3x24,6/26,0/30,3/34,6	4 x 4/4/4/6	8,1/8,7/10,1/11,6
KDE3-27	27 kW / 400V 3~	0,1 - 1,0	3x39,0	4 x 6	13,0



KDE5 electronic LCD



Application



Most important advantages

LCD display

from 9kW

- inlet and outlet temperatures
- water flow rate
- unit power

Electronic control system

- stability and smooth regulation of water temperature
- the possibility to set temperature from 30°C to 60°C (1°C step)

4 powers in 1 heater

- allows the user to select desired power level (not applicable for 27kW)
- The possibility to re-heat already pre-heated water
- the temperature output until 60°C

Temperature lock

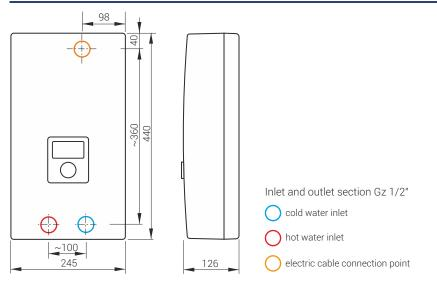
- allows the user to save the maximum temperature
- it protects children against burn injuries

Temperature memory

allows the user to save three most frequently used water temperatures

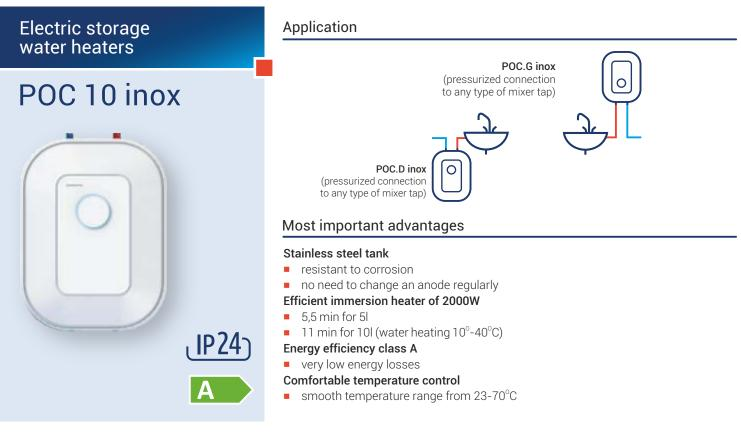
Dimensions

Electronically controlled heater with LCD display.



Туре	Rated power / Rated voltage	Supply water pressure (MPa)	Rated current (A)	Min. connecting wires section (mm²)	Efficiency (∆t=30°) (l/min.)
KDE5-09/12/15.LCD	9/11/12/15 kW / 400V 3~	0,1 - 1,0	3x13,0/15,9/17,3/21,7	4 x 1,5/2,5/2,5/2,5	4,3/5,2/5,8/7,2
KDE5-18/21/24.LCD	17/18/21/24 kW / 400V 3~	0,1 - 1,0	3x24,6/26,0/30,3/34,6	4 x 4/4/4/6	8,1/8,7/10,1/11,6
KDE5-27.LCD	27 kW / 400V 3~	0,1 - 1,0	3x39,0	4 x 6	13,0

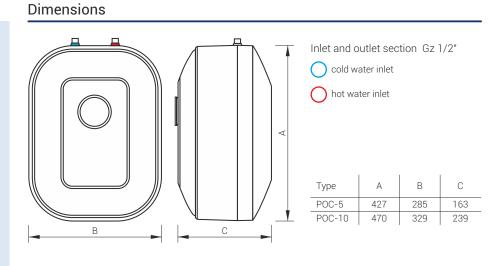




Water heaters for washbasin with the tank made of stainless steel.

POC 5 inox





Туре	Rated power / Rated voltage	Max supply water pressure (MPa)	Capacity (I)	Heating time ∆t = 30°C (min.)
POC.D-5	2 kW / 230V	0,6	5	5,5
POC.G-5	2 kW / 230V	0,6	5	5,5
POC.D-5 600W	0,6 kW / 230V	0,6	5	18
POC.D-10	2 kW / 230V	0,6	10	11
POC.G-10	2 kW / 230V	0,6	10	11



Instantaneous water heaters accessories

	Туре	Description
ALSO	BATERIA.EPS	Chrome mixer tap (without faucet) for EPS Twister
2	PERL.GW.WEW.CHROM	Fine-stream spray head (chrome, internal thread)
	PERL.GW.ZEW.CHROM	Fine-stream spray head (chrome, external thread)
	PRZYŁĄCZA.PP.GÓRA	Top connections (copper)
T T	PRZYŁĄCZA.PP.DÓŁ	Bottom connections (copper)
	WYLEWKA.150.CHROM	150 mm KOSPEL chrome faucet
	WYLEWKA.250.CHROM	250 mm KOSPEL chrome faucet
	WYLEWKA.300.CHROM	300 mm KOSPEL chrome faucet
	WYLEWKA.PRYSZNICOWA	Shower fine-stream spray head

Storage water heaters accessories

	Туре	Description
X	BATERIA.POC.Gb	Chrome mixer tap (with faucet) and connection pipes for POC.G





KOSPEL Sp. z o.o. ul. Olchowa 1, 75-136 Koszalin tel: +48 94 346 38 08 e-mail: info@kospel.pl www.kospel.pl

